

Welcome to Year 1

Curriculum Information Evening 2023



What we will cover...

- Meet the staff
- School BBCET
- Core Values/Ethos
- Curriculum / timetables
- Expectations home/school
- Lunches
- Website/Communication
- Parent Survey
- 'Online support drop-in'





Meet the staff

Mrs Stephenson- KS1 Phase leader

Mrs Donnelly teacher

1DF

Mrs Fellows teacher

Miss Dowdney HLTA

1D

Miss Dennison teacher


Mrs Jeremiah HLTA

Mrs Clarke- music









http://www.bishopbewickcet.org/





Safeguarding

Our school recognises our moral and statutory responsibility to safeguard and promote the welfare of all pupils. We will endeavour to comply with best practice and provide a safe and welcoming environment where children are respected and valued. We will be alert to the signs of abuse and maltreatment and will follow our procedures and government guidance to ensure that children receive effective support, protection and justice.



Mental health and Well-being

At English Martyrs' we are passionate about building strong mental wellbeing and resilience in all our pupils. This is why as a school we have embraced Zumos as a major part of our school's pastoral care. Zumos is a leading online wellbeing system that is CAMHS kitemarked and was developed as part of the HeadStart project.







Our Core Values

Our Core values underpin our expectations for Behaviour & Conduct.
They strive to enable everyone to 'BE' happy here at English Martyrs' and 'BE' the
best version of themselves.



BE-attitudes'- our Core Values

Our most important Be-attitude is:

"Do to others what you would have them do to you."

Malthow 75

Thus us supported and underpinned by the gospel values outlined in the Beatstudes

Be Gentle - we don't hurt others Be Just - we are honest and don't tell lies Be Compassionate- we are supportive and comfort each other

Be Merciful – we don't hurt anyone's feelings Be Humble – we celebrate everyone's gifts and talents Be Peacemakers – we listen to each other. Be Pure – we are kind

Be Courageous - we stand up for what is right



As a Catholic School we have the Catholic mission at our very core.

Everyone in school is expected to actively follow and live out our mission statement: "Loving Jesus, Loving Learning, Loving Life."

We achieve our Mission Statement by following the Beatitudes as the foundation blocks of all we do. The Beatitudes give us the ATTITUDES that we want to BE.

We have Be-attitudes for Behaviour and Conduct (Our Core Values), Beatitudes for Learning and Beatitudes for Teaching.



Curriculum

At English Martyrs' we recognise that we are building the foundations for life-long learning with Christ at the centre. We want to capture and nurture a love of learning that our pupils will carry with them as they grow. We therefore strongly believe that learning should be memorable, hands on, active and challenging. Our curriculum is carefully designed to focus on the 'whole child', and harness all their unique gifts, talents and interests.

Our curriculum will maximise opportunities for children to:

- develop inquisitive minds, a spirit of curiosity and a passion for learning
- be equipped with the skills to fully participate in an ever changing world
- be respectful and productive members of the community
- have high expectations and self-belief to enable them to reach their full potential
- reflect on their learning and seek to extend themselves mentally, physically and spiritually and be aspirational
- uphold the Catholic ethos of the school whilst respecting their own cultures and beliefs and those of other people
- persevere and see any mistake making as a positive opportunity for new learning
- develop an understanding and respect for the environment and God's creation and their role of responsibility for its stewardship
- have the courage and confidence to take calculated risks and to apply their skills, knowledge and understanding to any problem-solving task.



English - Reading & Writing

Reading:

Word Reading:

- I can match all 40+ graphemes to their phonemes.
- I can blend sounds in unfamiliar words.
- I can divide words into syllables.
- I can read compound words.
- I can read words with contractions and understand that the apostrophe represents the missing letters.
- · I can read phonetically decodable words.
- I can read words that end with 's, -ing, -ed, -est.
- . I can read words which start with un-.
- I can add -ing, -ed and -er to verbs (where no change is needed to the root word).
- . I can read words of more than one syllable that contain taught GPCs.

Comprehension:

- I can say what I like and do not like about a text.
- I can link what I have heard or read to my own experiences.
- · I can retell key stories orally using narrative language.
- I can talk about the main characters within a well known story.
- I can learn some poems and rhymes by heart.
- I can use what I already know to understand texts.
- I can check that my reading makes sense and go

back to correct when it doesn't.

- I can draw inferences from the text and/or the illustrations (beginning to).
- I can make predictions about the events in the text.
- I can explain what I think a text is about.

Writing

Spelling:

- I can identify known phonemes in unfamiliar words.
- · I can use syllables to divide words when spelling.
- I use what I know about alternative phonemes to narrow down possibilities for accurate spelling.
- I can use the spelling rule for adding 's' or 'es' for verbs in the 3rd person singular.
- I can name all the letters of the alphabet in order.
- I can use letter names to show alternative spellings of the same phoneme.

Handwriting:

- I can sit correctly at a table, holding a pencil comfortably and correctly.
- I can form lower case letters in the correct direction, starting and finishing in the right place.
- I can form capital letters and digits 0-9.

Composition:

- I can compose a sentence orally before writing it.
- I can sequence sentences in chronological order to recount an event or experience.
- I can re-read what I have written to check that it makes sense.
- I leave spaces between words.
- . I know how the prefix 'un' can be added to words to change meaning.
- I can use the suffixes 's', 'es', 'ed', and 'ing' within my writing.

Sentence structure:

- · I can combine words to make a sentence.
- I can join two sentences using 'and'.

Text structure:

• I can sequence sentences to form a narrative.

Punctuation:

- · I can separate words using finger spaces.
- I can use capital letters to start a sentence.
- I can use a full stop to end a sentence.
- I can use a question mark.
- I can use an exclamation mark.
- I can use capital letters for names.
- I can use 'I'.





Mathematics

Number:

- I can count reliably to 100.
- I can count on and back in 1s, 2s, 5s and 10s from any given number up to 100.
- I can write all numbers in words to 20.
- I can say the number that is one more or one less than a number to 100.
- I can recall all pairs of addition and subtraction number bonds to 20.
- I can add and subtract 1-digit and 2-digit numbers to 20, including zero.
- I know the signs + =.
- I can solve a missing number problem.
- I can solve a one-step problem using addition and subtraction, using concrete objects and pictorial representations.

Measurement and Geometry:

- I recognise all coins.
- I recognise and can name the 2D shapes: circle, triangle, square and rectangle.
- I recognise and can name the 3D shapes: cuboid, pyramid, sphere.
- I can name the days of the week and months of the year.
- I can tell the time to o'clock and half past the hour.





Religi	Religious Education End of Year - Expectations									
		Skill areas	5-7							
	ATI: Knowledge and Understanding ('leaming about')	Developing Knowledge and Understanding	 Recognise religious stories Retell, in any form, a narrative that corresponds to the scripture source used Recognise religious beliefs Describe some religious beliefs Recognise that people act in a particular way because of their beliefs Describe some of the actions and choices of believers that arise because of their belief Recognise key figures in the history of the People of God Describe the life and work of some key figures in the history of the People of God Recognise key people in the local, national and universal Church Describe different roles of some people in the local, national and universal Church Recognise religious signs and symbols used in worship, including the celebration of the Sacraments. Describe some religious symbols and the steps involved in religious actions and worship, including the celebration of the Sacraments. 							
	ATI: Kno	Making Links and Connections	, and the second							
		Historical Development								
		Religious and Specialist Vocabulary	Use religious words and phrases							
	gement sponse g from')	Meaning and Purpose	 Say what they wonder about Ask wondering questions about all of the areas of study and recognize that some questions are difficult to answer 							
	ATZ: Engl and Res (Tearning	Beliefs and Values	 Talk about their own feelings, experiences and the things that matter to them Ask and respond to questions about their own and others' feelings, experiences and things that matter to them 							





Science

Be Curious: Engage in first-hand experience

number track up to 100

I use a simple table by

recording in words and numbers

I use a frame to add to

pictograms & block charts

Be Knowledgeable: Secure strong literacy / numeracy skills

Be Collaborative: Work with others in an interactive learning

process

with help

I use a limited range of science

equipment correctly (help)

I begin to identify variables in

an investigation

Be Reflective: Make lifestyle choices in response to thoughts.

	Be Ambitious:	Develop responsib	ility for own learning.	
1	Explaining Science	<u>Classification</u>	Making Conclusions	Vocabulary
	I remember some simple facts about science	I sort by using simple yes/no statements	I recognise, create & describe simple number patterns	
	I use & remember relevant science words during activity	I group by difference or similarity	I explore different ways to do	
	I describe what is happening using science with help	I link properties of materials to an application (help)	things through play	
	I add science word labels (help) to diagrams			
	I select science facts to use in an answer with help			
	Designing Experiment	Data, Tables and Graphs		
	I suggest what might happen	I can position numbers on a		





Geography

Locational knowledge

Place knowledge

Human and physical geography

Geographical skills and fieldwork

... name the four countries in the United Kingdom.

... name some of the main towns and cities in the United Kingdom.

... know the location of hot and cold areas around the world in relation to the equator and the North and South Poles. ... locate the four countries in the United Kingdom on a map.



The Year 1 Geographer 'I can...' ... use simple compass directions (N, S, E, W) to describe features on a map.

... use simple fieldwork and observational skills to study the geography of my school.

... explain where I live and tell someone my address.

... explain some of the main things that are in hot and cold places.

... explain how the weather changes throughout the year and name the seasons.

...keep a weather chart and answer questions about the weather.






History

.... recognise that some objects belonged to the past.

.... explain how I have changed since I was born.

.... explain how some people have helped us to have better lives.



The Year 1 Historian

'I can...'

... ask and answer questions about old and new objects.

.... use words and phrases like: old, new and a long time ago.

... explain what an object from the past might have been used for.

.... spot old and new things in a picture.







<u>RSE</u> Online Parent Portal





As a Catholic school, our mission is to support the spiritual, moral, social and cultural development of all of our pupils, rooted in the wisdom and teaching of the Church. The education of children in human sexuality is an important, precious and privileged responsibility. The Church teaches us that this is very much a partnership with parents, in which parents are the 'first educators' of their children on these matters; ultimately, you confer on us the right to co-educate your children with you.

Through their programme, Ten Ten understand the foundational role that parents have in educating and nurturing their children on these matters. Within the programme, they have built in resources which will not only keep you informed about what is being taught in school, but will also give you the opportunity to engage your children in discussion, activity and prayer.

Ten Ten have provide an Online Parent Portal which parents & carers can use throughout the year to keep you informed and updated about the work we are doing in school.

Login credentials for our school:
Username: Your Parent Login Username is - english-martyrs
Password: Your Parent Login Password is - heart-5





Day-to-day Expectations

Classroom

- Follow directions first time
- Listen when others are speaking
- Raise your hand before you speak
- Work quietly and do not disturb others
- Keep hands, feet and objects to yourself
- Show respect for school and personal property

Being prepared

- Arrive on time (8.40 8.50)
- Come to school in PE kit on PE day*
- No backpacks or unnecessary items in school
- Use school issued water bottle
- No ear-rings/jewelry
- Correct uniform black school shoes - trainers for PE days only





Beatitudes for learning



BE-attitudes' for Learning

Our most important Learning Be-attitude <u>iec-</u>

"Living a life worthy of God's calling ... with humility, gentleness, patience and love" (Ephesians 4.)

This is supported and underpinned by our Curriculum aims

Be Curious

Be Knowledgeable

Be Adventurous

Be Ambitious

Be Creative

Be Collaborative

Be Reflective

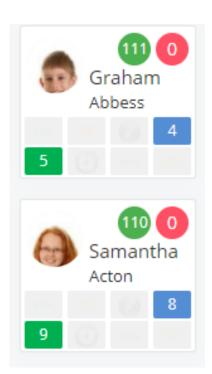
Be Positive







Class Charts /house points / Star & Saint awards













Values Curriculum Liwing the Beatitudes

At English Martyrs' Catholic Primary School, it is our aim to raise standards by promoting a school ethos which is underpinned by core values (BE attitudes). These values support the development of the whole child to enable them to be the best version of themselves.

Our curriculum is designed around the Beatitudes from Matthew's Gospel, which have been shaped into 8 core values. We aim to support all children's social, moral, spiritual and cultural development as well as their understanding and use of British Values.

- As adults, we (all staff) try to live the values: we teach best by being role models.
- Our BE-attitudes curriculum is delivered during monthly House Group session. Each House group has pupils from Reception to Year 6.
- The session will follow a clear structure, giving opportunity for discussion, information sharing, reflection and prayer.
- Sources of evidence are used to construct arguments and aid discussion which helps us to understand that we are all part of a diverse community, that we have a role to play and that we are enough.
- We all have unique talents, to work as a team, and we are greater working together then acting in isolation.







) Hi

Curriculum Overview Year 2023-2024 Year 1

Autumn term 1a Families Lost and Found	Autumn term 1b Belonging/ Judaism	Spring 2a Special people/Meals	Spring 2b	Summer 3a	Summer 3b	
		Special people/Meals	Jelens /Ohannes			
ost and Found	Waiting/		Islam/Changes	Holidays and holydays	Being sorry/ Neighbours	
cy Lost and Found Dogger Avo		Avocado Baby	Gorilla	The Tiger That Came to Tea	Where the Wild Things Are	
Number and Place Value Addition and Subtraction within 10	Addition and Subtraction within 10 Shape Place value within 20	Addition and subtraction within 20 Place value to 50	Place value within 100 Money Multiplication and division	Fractions Length and height Mass and volume	Recap addition and subtraction Position and Direction Time	
Seasons	Animals including humans	Light	Plants	Everyday materials	Forces; push and pull.	
Being a Geographer		Our school/local area		Our place in the world		
	Toys and games		Travel and Transport		Great Fire of London/Gateshead	
Natural Sculptures		Colour Chaos		Printing		
	Mechanisms – Sliders and Levers		Structures – Freestanding Structures		Food – Preparing Fruit and Vegetables	
Dance	Basketball	Gymnastics	Hockey	Cricket	Athletics	
ntroduction to purple mash	Pictograms	Maze explorers	Animated stories	Unplugged activity	Technology outside of school	
SINGING and pre Instrumental skills TRADITIONAL SONGS) AND UNTUNED PERCUSSION Being Me in my	SINGING and pre instrumental skills (INCLUDING CHRISTMAS CAROLS)AND UNTUNED PERCUSSION Celebrating Differences	SIGNED SONGS and pre instrumental skills AND TOY AND LIGHT SONGS/BODY PERCUSSION	LOCAL SONGS PROJECT and pre instrumental skills AND UNTUNED PERCUSSION	SONGS FROM AROUND OUR COUNTRY and pre instrumental skills INCLUDING BODY AND UNTUNED PERCUSSION Created to live in community/Healthy	SINGING and pre instrumental skills AND COMPOSING OWN SIMLPLE SONGS AS A CLASS AND PERFORMING WITH PERCUSSION Dreams and goals	
Being	Me in my /Created by god	UNTUNED PERCUSSION Me in my Celebrating /Created by god Differences	UNTUNED PERCUSSION Me in my Celebrating Created to love others Created by god Differences	UNTUNED PERCUSSION Me in my Celebrating Created to love others Relationships /Created by god Differences	UNTUNED PERCUSSION Me in my Celebrating Created to love others Relationships Created to live in	



Weekly Timetable



KS1 Timetable 2023-24 Aut. version

Day	8.40- 8.50	8.50	- 9.45	9.45 -	- 10.45	10.45- 11.00	11.00-12.00			1.00	1.15 - 2.00	2,00	2.15 - 3.00	3.00- 3.20
Mon. Dance pm		W/S Worship	Pre- Teaching	Phonics	RE		English		Linch Registration & Pravers	Basic Skills	Maths/ Dance		Dance/ Maths	
Tues.	prayers ask	Class Worship	Phonics	Ma	ths		English			Basic Skills	RE	plus 5-minute learning mode	RE	Class Focus time
Wed.	Registration & pra) Welcome task	KS assembl y plus hymn practice	Phonics	Ma	ths	Break	English	Linch			Geography		Computing	
Thurs.	Re	Phonics		Music	Maths		English		1.00	Basic Skills	Science	break pl	Art	
Fri.		Arithm etic			Maths		English/spelling			PSHE			Celebration assembly	

Pre-teaching =

Class Focus = next day pre teaching, story, talk for





Homework

Reading books and spellings will be sent home on Monday to be brought back into school on Friday.

Please sign your child's reading record when you read at home together.

Please return completed spelling sheets.





Assessment

Maths - PUMA

English - PIRA

Grammar, Punctuation and Spelling - GaPS

Writing - Independent writing





Uniform

General uniform BOYS & GIRLS

Royal blue sweatshirt - at least 1 embroidered with school logo OR Royal blue cardigan embroidered with school logo

Light blue polo shirt - with or without embroidered school logo

Grey trousers, Grey shorts (in summer) Grey skirt or pinafore for girls

Light blue/white gingham dress (in summer)

Black or dark coloured shoes (no trainers)

Blue or Black plain Headscarf (for Muslim girls)

Please note that LEGGINGS are NOT part of our school uniform



https://www.emcps.co.uk/web/school_uniform/42813

You can purchase school uniform from Top Class Uniforms who are a locally based firm.

4 Moulton Place, Blakelaw, Newcastle, NE5 3RL Telephone No: 0191 271000 Website: www.tcuniforms.co.uk





PE Kit

PE (children to come dressed in PE kit on PE day)

BOYS & GIRLS

White/blue T shirt (boys and girls)

Royal blue or black shorts

Black or navy track suit or jogging pants

School sweatshirt or dark coloured hoodie.

Training shoes



PE kit







Every child in Reception, Year 1 and Year 2 will receive a free hot nutritious school meal as part of the Universal Free School Meals initiative which was introduced in 2014. You may also wish to apply for benefits related free school meals, and if you qualify you will also receive supermarket vouchers during the school holidays.

Once your child enters into Key Stage 2 (Year 3) you have the choice of your child taking a packed lunch or continuing with school meals. Please note whatever option you choose this needs to be a weekly pattern, i.e. if you want to change from packed lunch to school meals or vice versa you would need to give school at least 1 week's notice of the change.

Please note if you are not eligible for free school meals and would like your child to have a hot meal you will need to create an online account to pay for your meals weekly in advance. The current cost for school meals is £11.00 per week.

Please contact the school office on 0191 274 7463 or by email to office@emcps.co.uk who will provide further details and account information to create your online account.



Food contained in a packed lunch

If you choose to provide your child with a packed lunch, in KS2 - it is expected that the food contained in the packed lunch is consistent with the nutritional standards based on the Eat Well plate model and the School Food Trust guidelines.

At English Martyrs' we encourage healthy eating, so if your child is having a packed lunch, in keeping with our healthy eating policy, their packed lunch could include:

- A sandwich or starchy salad (e.g. pasta/potatoes/rice)
- 2 fruit or veg
- Yogurt or cheese
- A drink
- Other items such as seeds, bread sticks, oat flapjacks, banana bread etc.

PLEASE NOTE: Chocolates, cakes and fizzy drinks are NOT allowed in packed lunches and will be sent home.









https://www.nhs.uk/change4life/recipes/healthier-lunchboxes



School Website

https://www.emcps.co.uk



We are a warm, friendly Catholic school where the staff, Governors and parish community work together to provide a caring and safe environment in which

children thrive.

Important to check school website regularly as key information will be uploaded here, including; Messages from Miss Elliott and SLT, policy updates, dates/times of events - much more!

Facebook











- Tapestry is a secure online Learning Journal to record photos, observations and comments to build up a record of your child's experiences during their time with us at English Martyrs'.
- Tapestry is a website which can be accessed on a computer or laptop, and also on any Apple or Android device such as a tablet or smart phone.
- Parents and carers are given their own log-in using their email and password (which is pre-set by us but can be changed by you to make it more secure). All our staff are given a secure log-in. They can then upload observations, photos or videos; recording children's achievements and assessing their learning





Thank you for your continued support.

Thank you for listening



Email contact: 1DF@emcps.co.uk

Or <u>1D@emcps.co.uk</u>

Parent/Carer Survey



